## The Rationale for the Current Poverty Threshold

### Thesia I. Garner

Bureau of Labor Statistics, U.S. Department of Labor

Measuring Poverty in the 21<sup>st</sup> Century Conference Stanford Center on Poverty & Inequality March 11, 2016



### **Outline**

- Interagency Technical Working Group (ITWG) for Supplemental Poverty Measure (SPM) Thresholds
- Components and justification
- Examined
  - For Whom
  - Housing
  - Updating
  - In-kind benefits
  - Point in the distribution (address in health care session)
- Remaining issues



### Where we are ...

### Where to next?

- Current SPM thresholds based on spending
  - Expand to include in-kind
  - Expand to include health care as need (later session)
- Value of housing need for owners: spending vs. consumption
  - Consistent with including in-kind for FSU (recommended by NAS as option)
- Estimation sample
- Equivalence scales
- Updating



## ITWG: Establishing a Threshold

- Following the recommendations of the NAS panel, based on expenditures for set of commodities all must purchase: food, shelter, clothing and utilities (FSCU)
- Among population not poor, but below the median
- A key criterion: thresholds and resources be conceptually consistent with each other



# ITWG: Components and Justification (1)

- Expansion of "family" unit or SPM unit
  - ▶ All related individuals who live at same address, any co-resident unrelated children who cared by the family (e.g., foster children) and any co-habitors and their children
  - Justification: Composition of families in U.S. continues to change
- Estimation sample (as opposed to reference unit) includes all SPM units with exactly 2 children
  - Justification: Growing number of children live in units with different numbers of adults
  - ▶ Justification: Units with 2 children: largest percentage of units with children



# ITWG: Components and Justification (2)

- Adjust thresholds for housing status, distinguishing renters, owners with mortgages, and owners without mortgages
  - ▶ Justification: Significant number of low-income families own homes without a mortgages and therefore have quite low shelter expense requirements; not taking into account could overstate their poverty status
- Include reduction in mortgage principal as expenditure
  - Justification: Must be paid to keep one's housing
- Use most recent 5 years of data on equivalized expenditures for the reference unit sample.
  - ▶ Justification: Larger sample expected to increase stability of thresholds and ensure they move more slowly than NAS from year-to-year (updating to reflect real growth in consumption)



# ITWG: Components and Justification (3)

- Multiply FCSU among reference sample by 1.2 (NAS refers to this as "plus a little bit more" (personal care, reading, etc.)
  - Justification: NAS Panel tested different bundles and multiplier
- From distribution of equivalized FCSU expenditures within reference sample, select dollar amount at 33<sup>rd</sup> percentile of the distribution.
  - ▶ Justification: Assumption 33<sup>rd</sup> percentile equivalent to 78%-83% of median
- Include in calculation of FCSU value of any in-kind benefits that counted on resource side for FCSU.
  - ► Justification: Necessary for consistency with resources
- Adjust for geographic price differences across area
  - Justification: Costs for housing (shelter+utilities) differ across area

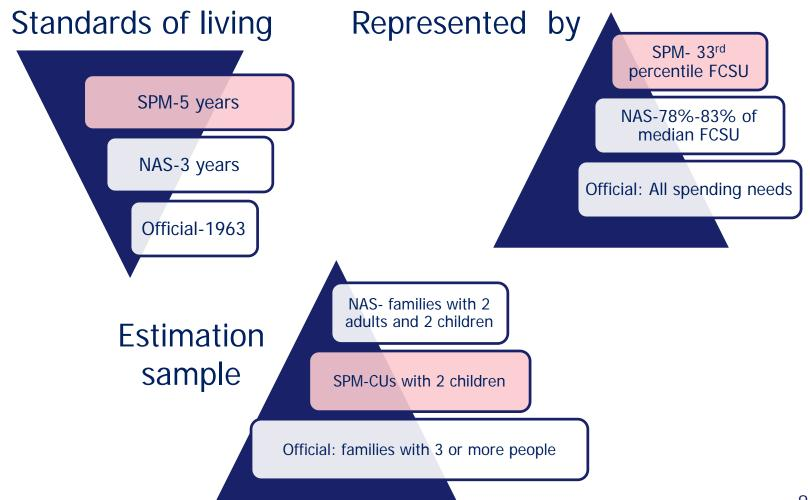


### **ITWG: BLS and Census**

- Basic thresholds produced at Bureau of Labor Statistics
  - Justification: BLS experts in expenditures and behavior of consumer units
  - BLS contributed to research on and production of NAS thresholds expect to continue to serve in role
- Adjustments done at Census Bureau
  - ► Economic unit size (equivalence scale)
  - Differences in cost of living across geographic areas
  - ► Justification: Census Bureau expert on poverty resources and ACS for geographic adjustment

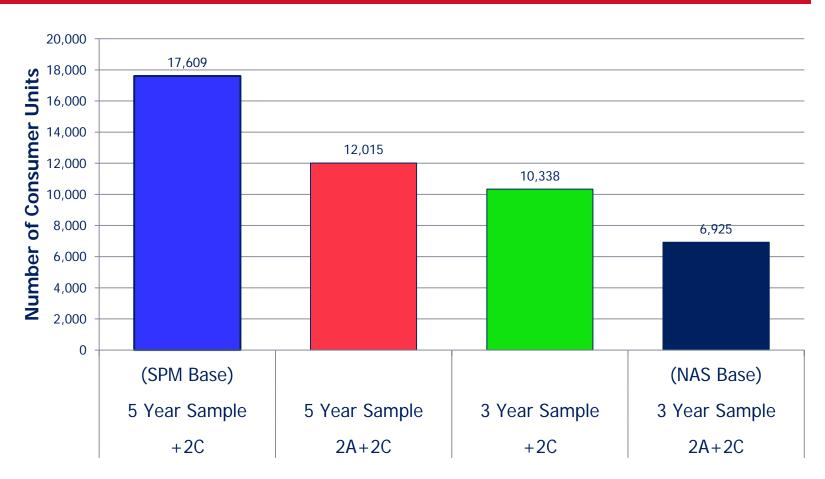


## **Based on Whom?**





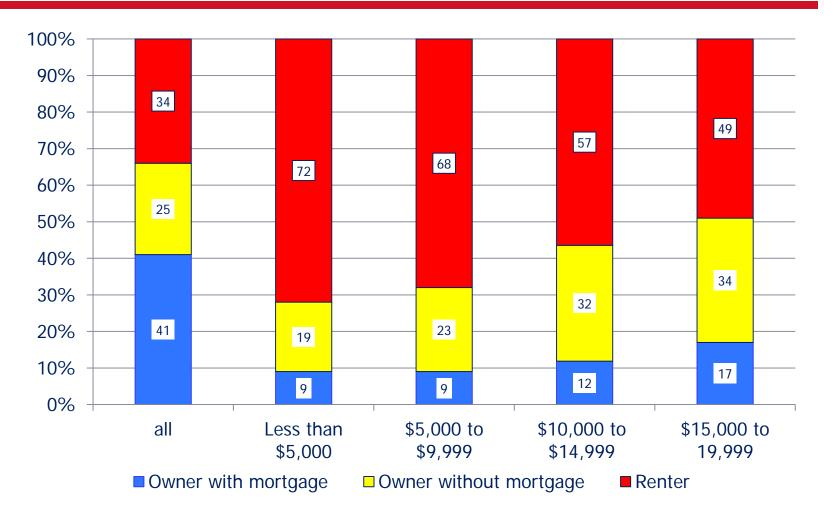
# For Whom? Pooled Data for 2010





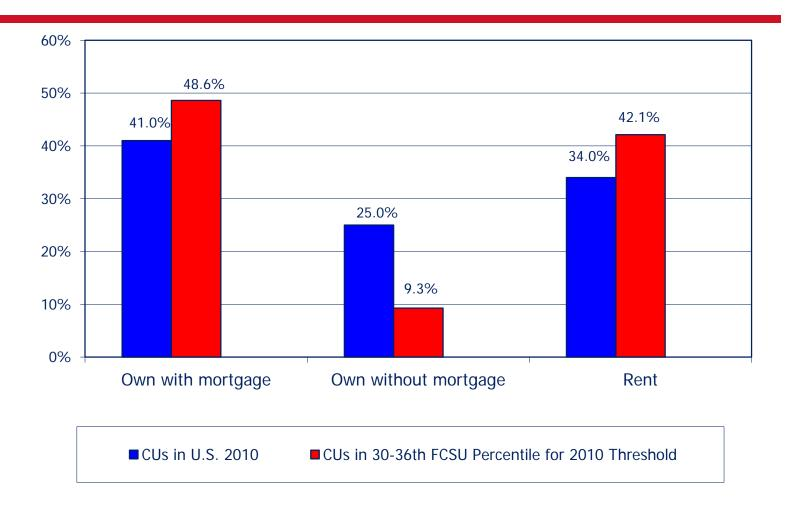
**Sample Specifications** 

## Shelter Needs by CE Lower Before-Tax Money Income: 2010





## Share of CUs by Housing Tenure for All and SPM Unit 2A+2C: 2010





Source: Garner and Gudrais, Brookings presentation, November 7, 2011 for pooled 5 year estimation sample (estmation sample all Cus with 2 children converted to 2 adults with 2 children, and https://www.bls.gov/cex/2010/Standard/income.pdf12

## 5 Years of Data and Updating SPM Thresholds: Moving from 2014 to 2015





### **Updating SPM Thresholds for 2A+2C**

## Owners with mortgages Renters Owners without Mortgages



Using 3 years of data.... less stable

Updated with All Items CPI\_U



### **Subsidies in Thresholds**

#### ITWG stated ...

"so far as possible with available data, the calculation of FCSU should include any in-kind benefits that are counted on the resource side for food, shelter, clothing and utilities. This is necessary for consistency of the threshold and resource definitions." (March 2010)

FCSU = sum (food, clothing, shelter, utilities) at micro-level

#### **SPM Threshold = FCSU + little bit more**

Supplemental Nutrition Assistance Program (SNAP)

**Housing Subsidies** 

Supplemental Nutrition Program for Women, Infants, and Children (WIC)

National School Lunch Program (NSLP)

Low-Income Home Energy Assistance (LIHEAP)



## **Underlying Assumption**

Resources to meet "needs" Thresholds represent "needs"



- For resources: cash + value of in-kind benefits for what in thresholds
- For thresholds: spending + value of in-kind benefits



Therefore: Thresholds are not arbitrary but have specific meaning

## Problem: Thresholds and Resources Inconsistently Defined

**Thresholds** 

**Resources: Official** 



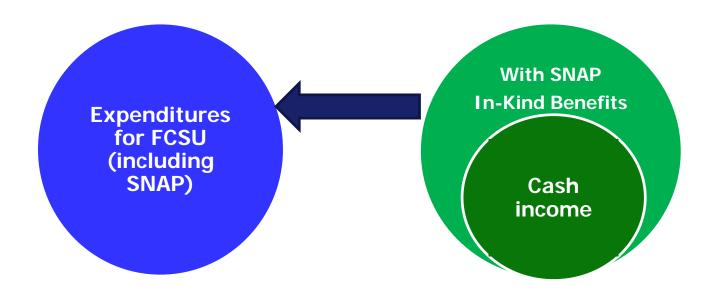




## Problem: Thresholds and Resources Consistently Defined

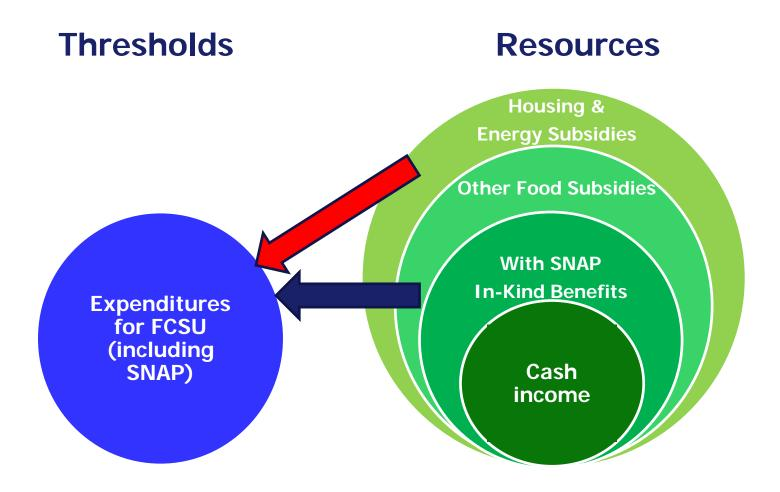
**Thresholds** 

Resources



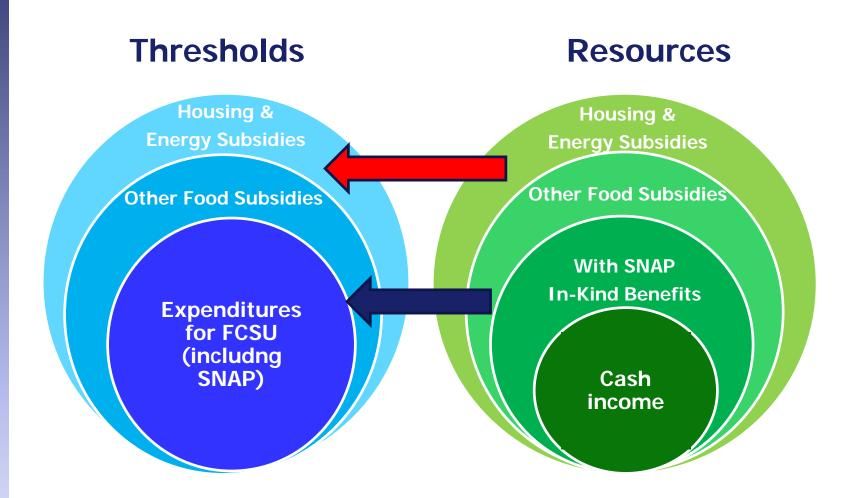


## Problem: Thresholds and Resources Inconsistently Defined





## Problem: Thresholds and Resources Consistently Defined



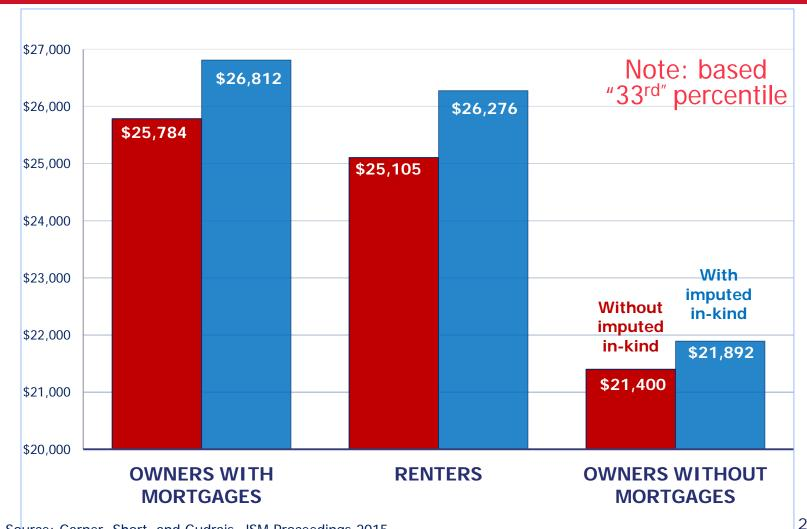


### Challenge: Data in the U.S. Consumer Expenditure Interview Survey

- Limited data on Rental Assistance Programs
  - Indicator variables for rented living quarters
    - Is this house a public housing project, that is, it is owned by a local housing authority or other local public agency? (CE variable: pub\_hous)
    - Are your housing costs lower because the Federal, State, or local government is paying part of the cost? (CE variable: govtcost)
  - ► Total rent payments for each of last 3 months (do not include direct payments by local, state, or federal agencies)
  - Expenditures for utilities
- No data on programs but data on potential participants
  - National School Lunch Program (NSLP)
  - Supplemental Nutrition Program for Women, Infants, and Children (WIC)
  - ► Low income Home Energy Assistance (LIHEAP)



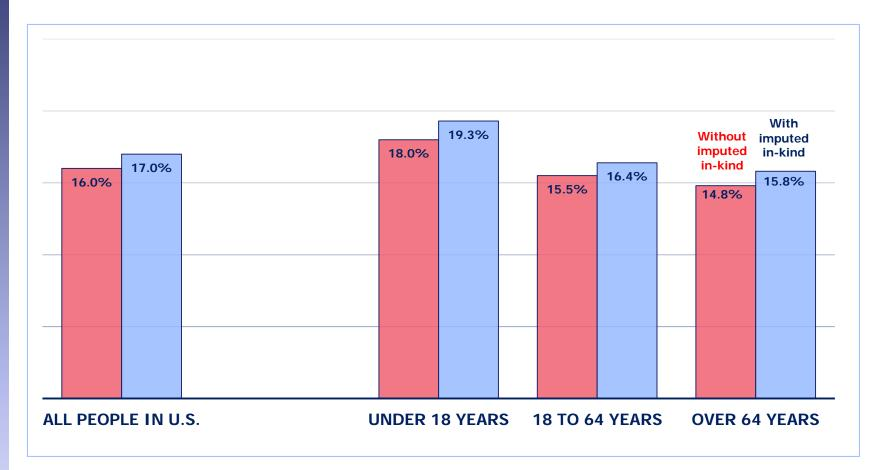
## SPM Thresholds for 2 Adults with 2 Children with and without Imputed In-Kind Benefits (based on eligibility and reported housing assistance participation): 2012





22

### Poverty Rates by Age Group Using SPM Thresholds with and without Imputed In-Kind Benefits: 2012





### Where we are ...

### Where to next?

- Current SPM thresholds based on spending
  - Expand to include in-kind
  - Expand to include health care as need (later session)
- Value of housing need for owners: spending vs. consumption
  - ► Will be more consistent with including in-kind for FCSU *(recommended by NAS as option)*
- Estimation sample
- Equivalence scales
- Updating



## **Contact Information**

## Thesia I. Garner Senior Research Economist

Division of Price and Index Number Research
Office of Prices and Living Conditions

202-691-6576 garner.thesia@bls.gov

http://stats.bls.gov/pir/spmhome.htm



## SPM Thresholds 2A+2C: FCSU with Housing Adjustment

SPM thresholds, with multiplier, by housing tenure h

= 
$$(1.2 * FCSU_{"33 per."}) - (S + U)_{FCSU "33 per."} + (S + U)_{FCSU "33 per." for housing h}$$

- Housing tenure h
  - Owners with mortgages
  - Renters
  - Owners without mortgages
- Other adjustments
  - ► Equivalence scales applied for other SPM units
  - ightharpoonup Geographic applied: (SU) share of thresholds only

