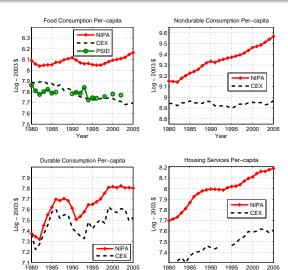
Comments on Improving Consumption Measurement

Chris Carroll Johns Hopkins University

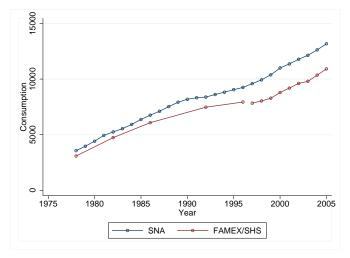
Remarks At CRIW-NBER Conference On Improving Consumption Measurement Cambridge, MA

July 13, 2009

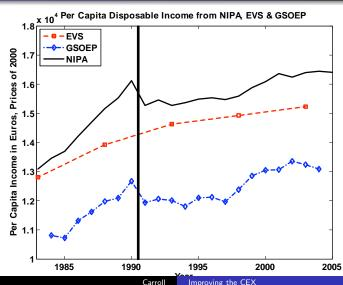
We Have A Serious Problem



CE vs NIPA for Canada



CE vs NIPA for Germany



CE vs NIPA for Italy

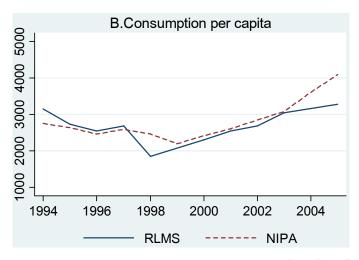


Figure 1: Average per-capita total consumption in the SHIW

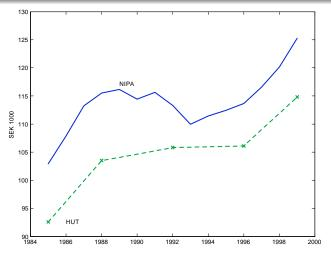
and in the National Accounts

Carroll Improving the CEX

CE vs NIPA for Russia

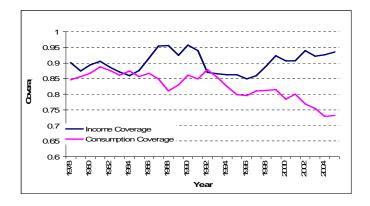


CE vs NIPA for Sweden



Note: The figure shows mean consumption per capita in current prices. NIPA data are household consumption expenditure, excluding non-profit organizations, based on national accounts data.

CE vs NIPA for UK



Commonalities

- In Many Countries, Coverage Has Declined Seriously
- In Some, Deterioration Is Accelerating

Commonalities

- In Many Countries, Coverage Has Declined Seriously
- In Some, Deterioration Is Accelerating

- In Person Vs Phone Interviews
- Diary Vs Recall
- Incentives To Participate
- Quality of Interviewers
- Quality of Survey (Focus Groups!)
- Use Of Budget Constraint

- In Person Vs Phone Interviews
- Diary Vs Recall
- Incentives To Participate
- Quality of Interviewers
- Quality of Survey (Focus Groups!)
- Use Of Budget Constraint

- In Person Vs Phone Interviews
- Diary Vs Recall
- Incentives To Participate
- Quality of Interviewers
- Quality of Survey (Focus Groups!)
- Use Of Budget Constraint

- In Person Vs Phone Interviews
- Diary Vs Recall
- Incentives To Participate
- Quality of Interviewers
- Quality of Survey (Focus Groups!)
- Use Of Budget Constraint

- In Person Vs Phone Interviews
- Diary Vs Recall
- Incentives To Participate
- Quality of Interviewers
- Quality of Survey (Focus Groups!)
- Use Of Budget Constraint

- In Person Vs Phone Interviews
- Diary Vs Recall
- Incentives To Participate
- Quality of Interviewers
- Quality of Survey (Focus Groups!)
- Use Of Budget Constraint

- In Person Vs Phone Interviews
- Diary Vs Recall
- Incentives To Participate
- Quality of Interviewers
- Quality of Survey (Focus Groups!)
- Use Of Budget Constraint

- Biggest Problem: Increased Reluctance to Participate
- Differential Sample Selection: Richer ⇒ Less Willing
- Second Biggest: Changes In Technology (Automated Payment, Etc)
 If You Asked Me These Questions, I'd Have No Idea!
- I'm Concerned You're Drilling A Drying Up Hole

- Biggest Problem: Increased Reluctance to Participate
- Differential Sample Selection: Richer ⇒ Less Willing
- Second Biggest: Changes In Technology (Automated Payment, Etc)
 If You Asked Me These Questions, I'd Have No Idea!
- I'm Concerned You're Drilling A Drying Up Hole

- Biggest Problem: Increased Reluctance to Participate
- Differential Sample Selection: Richer ⇒ Less Willing
- Second Biggest: Changes In Technology (Automated Payment, Etc)
 - If You Asked Me These Questions, I'd Have No Idea!
- I'm Concerned You're Drilling A Drying Up Hole

- Biggest Problem: Increased Reluctance to Participate
- Differential Sample Selection: Richer ⇒ Less Willing
- Second Biggest: Changes In Technology (Automated Payment, Etc)
 - If You Asked Me These Questions, I'd Have No Idea!
- I'm Concerned You're Drilling A Drying Up Hole

- Biggest Problem: Increased Reluctance to Participate
- Differential Sample Selection: Richer ⇒ Less Willing
- Second Biggest: Changes In Technology (Automated Payment, Etc)
 - If You Asked Me These Questions, I'd Have No Idea!
- I'm Concerned You're Drilling A Drying Up Hole

- Nielsen Data
- Credit Card Data
- Personal Finance Online
 - OnickenOnline
 - a iBaal
 - a http://www.mint.com/noduct/sidocs/mint.domo/
 - iiiii) / www.iiiiiii.com/product/widecs/iiiiiii.eueiiio/
 - Big Advantage: People Let Something Valuable At the Ende

- Nielsen Data
- Credit Card Data
- Personal Finance Online
 - QuickenOnline
 - iBank
 - http://www.mint.com/product/videos/mint-demo/
 - Big Advantage: People Get Something Valuable At the End

- Nielsen Data
- Credit Card Data
- Personal Finance Online
 - QuickenOnline
 - · iRank
 - http://www.mint.com/product/videos/mint-demo/
 - Big Advantage: People Get Something Valuable At the End

- Nielsen Data
- Credit Card Data
- Personal Finance Online
 - QuickenOnline
 - iBank
 - http://www.mint.com/product/videos/mint-demo/
 - Big Advantage: People Get Something Valuable At the End

- Nielsen Data
- Credit Card Data
- Personal Finance Online
 - QuickenOnline
 - iBank
 - http://www.mint.com/product/videos/mint-demo/
 - Big Advantage: People Get Something Valuable At the End

- Nielsen Data
- Credit Card Data
- Personal Finance Online
 - QuickenOnline
 - iBank
 - http://www.mint.com/product/videos/mint-demo/
 - Big Advantage: People Get Something Valuable At the End

- Nielsen Data
- Credit Card Data
- Personal Finance Online
 - QuickenOnline
 - iBank
 - http://www.mint.com/product/videos/mint-demo/
 - Big Advantage: People Get Something Valuable At the End

- Nielsen Data
- Credit Card Data
- Personal Finance Online
 - QuickenOnline
 - iBank
 - http://www.mint.com/product/videos/mint-demo/
 - Big Advantage: People Get Something Valuable At the End

- Nielsen Data
- Credit Card Data
- Personal Finance Online
 - QuickenOnline
 - iBank
 - http://www.mint.com/product/videos/mint-demo/
 - Big Advantage: People Get Something Valuable At the End

- Nielsen Data
- Credit Card Data
- Personal Finance Online
 - QuickenOnline
 - iBank
 - http://www.mint.com/product/videos/mint-demo/
 - Big Advantage: People Get Something Valuable At the End

- Comparison of CEX Data With Other Sources Should Be Routinized
- Every CE Report Should Show Comparisons With Other Sources, Say:
 - NIPA
 - Nielsen
 - CPS
- Biannual Review Report Should Contain Broader Comparisons
 - SCF, Labor Market, SOI Tax Income, and "special topics
 - Explain What It Should/Should Not Be Used For
- Occasional External Reviews, Not Just Internal

- Comparison of CEX Data With Other Sources Should Be Routinized
- Every CE Report Should Show Comparisons With Other Sources, Say:
 - NIPA
 - Nielsen
 - · CPS
- Biannual Review Report Should Contain Broader Comparisons
 - SCF, Labor Market, SOI Tax Income, and "special topics
 - Explain What It Should/Should Not Be Used For
- Occasional External Reviews, Not Just Internal

- Comparison of CEX Data With Other Sources Should Be Routinized
- Every CE Report Should Show Comparisons With Other Sources, Say:
 - NIPA
 - Nielsen
 - · CPS
- Biannual Review Report Should Contain Broader Comparisons
 - SCF, Labor Market, SOI Tax Income, and "special topics
 - Explain What It Should/Should Not Be Used For
- Occasional External Reviews, Not Just Internal

- Comparison of CEX Data With Other Sources Should Be Routinized
- Every CE Report Should Show Comparisons With Other Sources, Say:
 - NIPA
 - Nielsen
 - CPS
- Biannual Review Report Should Contain Broader Comparisons
 - SCF, Labor Market, SOI Tax Income, and "special topics
 - Explain What It Should/Should Not Be Used For
- Occasional External Reviews, Not Just Internal

- Comparison of CEX Data With Other Sources Should Be Routinized
- Every CE Report Should Show Comparisons With Other Sources, Say:
 - NIPA
 - Nielsen
 - CPS
- Biannual Review Report Should Contain Broader Comparisons
 - SCF, Labor Market, SOI Tax Income, and "special topics
 - Explain What It Should/Should Not Be Used For
- Occasional External Reviews, Not Just Internal

- Comparison of CEX Data With Other Sources Should Be Routinized
- Every CE Report Should Show Comparisons With Other Sources, Say:
 - NIPA
 - Nielsen
 - CPS
- Biannual Review Report Should Contain Broader Comparisons
 - SCF, Labor Market, SOI Tax Income, and "special topics"
 - Explain What It Should/Should Not Be Used For
- Occasional External Reviews, Not Just Internal

- Comparison of CEX Data With Other Sources Should Be Routinized
- Every CE Report Should Show Comparisons With Other Sources, Say:
 - NIPA
 - Nielsen
 - CPS
- Biannual Review Report Should Contain Broader Comparisons
 - SCF, Labor Market, SOI Tax Income, and "special topics"
 - Explain What It Should/Should Not Be Used For
- Occasional External Reviews, Not Just Internal

- Comparison of CEX Data With Other Sources Should Be Routinized
- Every CE Report Should Show Comparisons With Other Sources, Say:
 - NIPA
 - Nielsen
 - CPS
- Biannual Review Report Should Contain Broader Comparisons
 - SCF, Labor Market, SOI Tax Income, and "special topics"
 - Explain What It Should/Should Not Be Used For
- Occasional External Reviews, Not Just Internal

- Comparison of CEX Data With Other Sources Should Be Routinized
- Every CE Report Should Show Comparisons With Other Sources, Say:
 - NIPA
 - Nielsen
 - CPS
- Biannual Review Report Should Contain Broader Comparisons
 - SCF, Labor Market, SOI Tax Income, and "special topics"
 - Explain What It Should/Should Not Be Used For
- Occasional External Reviews, Not Just Internal

- Unfolding Brackets of Complexity Of Data Use
- Very Easy To Get Top Level Data
- Clear Path to "Drill Down" to Deeper and Deeper Levels
 A Lot Of Researchers Have Been Defeated By Complexity
- Experiment, e.g., With HRS or PSID Instrument On CE Sample

- Unfolding Brackets of Complexity Of Data Use
- Very Easy To Get Top Level Data
- Clear Path to "Drill Down" to Deeper and Deeper Levels
 A Lot Of Researchers Have Been Defeated By Complexity
- Experiment, e.g., With HRS or PSID Instrument On CE Sample

- Unfolding Brackets of Complexity Of Data Use
- Very Easy To Get Top Level Data
- Clear Path to "Drill Down" to Deeper and Deeper Levels
 - A Lot Of Researchers Have Been Defeated By Complexity
- Experiment, e.g., With HRS or PSID Instrument On CE Sample

- Unfolding Brackets of Complexity Of Data Use
- Very Easy To Get Top Level Data
- Clear Path to "Drill Down" to Deeper and Deeper Levels
 - A Lot Of Researchers Have Been Defeated By Complexity
- Experiment, e.g., With HRS or PSID Instrument On CE Sample

- Unfolding Brackets of Complexity Of Data Use
- Very Easy To Get Top Level Data
- Clear Path to "Drill Down" to Deeper and Deeper Levels
 - A Lot Of Researchers Have Been Defeated By Complexity
- Experiment, e.g., With HRS or PSID Instrument On CE Sample

• Encourage Researchers With Setup Like Census Data Centers

It's A Global Problem New Technologies Checks and Balances Openness, Transparency, Accountability Conclusion

A Golden Age!

• CE Should Be A Part Of It, Not A Drowning Polar Bear